

APMOR&T NSF/ANSI 61 and NSF/ANSI 372 for R Lead Free Compliance

Brass Ball Valve For Potable Water Two Piece Full Port 200 psig @ 250°F† Press x 3/4" Hose End Dust Cap and Chain Blow-Out Proof Stem

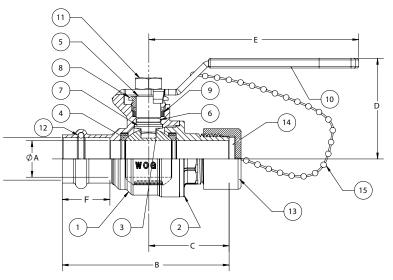
MATERIALS LIST

ITEM	PART	MATERIALS	ASTM SPEC.
1	Body	Brass, Forged	B283 C27450
2	Tailpiece	Brass, Forged	B283 C27450
3	Ball	Brass, Chrome Plating	B283 C27450
4	Ball Seat	PTFE	Commercial
5	Stem	Brass, Forged	B283 C27450
6	Stem O-Ring	Buna-N	D2000
7	Thrust Washer	PTFE	Commercial
8	Gland Nut	Brass	B124
9	Packing	PTFE	Commercial
10	Handle	Zinc Plated Steel	Commercial
11	Handle Nut	Zinc Plated Steel	Commercial
12	Tube O-Ring	EPDM	D2000 NSF61
13	Hose Cap	Polyproplylene	Commercial
14	Cap Gasket	EPDM	Commercial
15	Chain	Brass Bead	Commercial

*Ultra Press Valves are designed and qualified for use in copper tubing systems only, Types K, L, & M per ASTM B88.

DIMENSIONS						
	UNITS	1/2" DN15	3/4" DN20			
A-PORT	INCHES	0.51	0.76			
DIA	mm	13	19			
В	INCHES	3.09	3.50			
D	mm	78	90			
С	INCHES	1.55	1.70			
U	mm	39	43			
D	INCHES	1.62	2.01			
D	mm	41	51			
F	INCHES	3.15	4.33			
E	mm	80	110			
F TUBE	INCHES	0.82	0.99			
DIA	mm	21	25			
G	INCHES	0.83	0.98			
G	mm	21	25			
Cv		18	40			

†Non-Shock



Do not pressurize cap. Pressure not to exceed 40 psi.

Note: Lead free refers to the wetted surface of the pipe, fittings and fixtures in potable water systems that have a weighted average lead content $\leq 0.25\%$. Source: California Health and Safety Code (116875).



PTIONS*

Extension Handle

The "XH" stem extension is a simple and effective design. This option is designed for installations where pipe insulation would make standard handles inoperable.

BA480B/490B Series use BA481B/491B







The "SH" handle option adds a 316 stainless steel handle and nut to a standard bronze ball valve. This option is intended for harsh environments like areas subject to salt water spray, high humidity, harsh cleaning chemicals, etc.

Stop

Memory

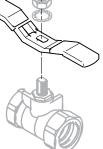
The "MS" Memory Stop provides an adjustable stop when the valve is used in a balancing application. The memory stop can be set to any preset opening point.



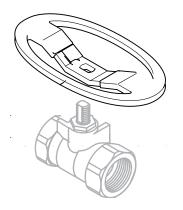
Oval handles can be installed where a standard lever handle might encounter interference from adjoining piping. Oval handles can also prevent accidental valve operations, since they have less projection than a lever handle, and require more turning force to operate. The standard oval handle can be field or factory mounted on BA-200/BA-475B series valves up to 2".



Tee handles offer the same installation space savings as oval handles, with a slightly shorter end to end dimension. Tee handles require more handle force to operate, so accidental openings can be reduced.



*Locking Lever Handle Is Available.



The information presented on this sheet is correct at time of publication. Milwaukee Valve reserves the right to change design and/or materials without notice. For our Installation, Operation and Maintenance Manual and the most current product information go to www.milwaukeevalve.com. A State of California Prop 65 WARNING: Cancer and Reproductive Harm. For more information visit www.p65warnings.ca.gov.



BV-38